



Sipna Shikshan Prasarak Mandal, Amravati's
ARTS, SCIENCE AND COMMERCE COLLEGE
CHIKHALDARA, DISTT. AMRAVATI (Maharashtra State)
Accredited by NAAC with Grade B++ (CGPA 2.77)



DVV Clarification For

**2.6.3 Pass percentage of Students during last five years
(excluding backlog students)**

▪ President
Shri. Jagdish M. Gupta
(Ex. Minister of State, Maharashtra)
0721 (O)2522341 (R) 2572526



SIPNA SHIKSHAN PRASARAK MANDAL'S AMRAVATI
**ARTS, SCIENCE &
COMMERCE COLLEGE, CHIKHALDARA**

▪ Principal
Dr. Rajesh S. Jaipurkar
(Mob.) 9423126066

Distt. Amravati (Maharashtra) 444 807
NAAC Reaccredited 3rd Cycle with CGPA 2.77 at grade B++ (2018-2023)

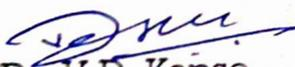
▪ E-mail : ascc163@sgbau.ac.in ▪ Website : www.sipnaascc.ac.in ▪ Tel. (O) 07220-230309

Outward No :

Date : 23/09/2023

DECLARATION

This is to declare that the information, photos, reports, true copies, numerical data, etc. furnished in this file as supporting documents for DVV clarification is verified by IQAC and found correct.


Dr. V.D. Kapse
IQAC Coordinator
Co-ordinator
IQAC
Arts, Science & Commerce College,
Chikhaldara
Distt.: Amravati (M.S.)



ML
Dr. R. S. Jaipurkar
Dr. R.S. Jaipurkar
Principal
Arts Science & Commerce College,
Chikhaldara, Dist - Amravati



Sipna Shikshan Prasarak Mandal, Amravati's
ARTS, SCIENCE AND COMMERCE COLLEGE
CHIKHALDARA, DISTT. AMRAVATI (Maharashtra State)
Accredited by NAAC with Grade B++ (CGPA 2.77)



INDEX

Sr. No	Name of Document	Page No.
1	Arts Result Sheet Published by The Affiliating University Attested by The Principal for Fresh Final Year Appeared Students.	4-8
2	Commerce Result Sheet Published by The Affiliating University Attested by The Principal for Fresh Final Year Appeared Students.	9-13
3	Science Result Sheet Published by The Affiliating University Attested by The Principal for Fresh Final Year Appeared Students.	14-19
4	Certified Report from Controller Examination Of The Affiliating University Indicating Pass Percentage Of Students Of The Final Year (Final Semester) Eligible For The Degree Program- Wise / Year- Wise	20

College Code & Name : - 0 163 - Arts, Science & Commerce College, Chikhaldara

Roll No.	Name of the Candidate	W/H	Sub1	Sub2	Sub3	Sub4	Sub5	Sub6	Sub7	Sub8	Sub9	Sub10	Sub11	Sub12	Mark Obt.	Aggr Total	Div.
EnRoll No.	Cen	CatClg	Med	Sex	Remarks										Out Of	Result	
															500		
						G.P.	Grade								G.P.	Grade	

RESULT STATISTICS FOR THE COLLEGE

Appeared	Total	Fresh	Exm	Boys	Girls	Division	%	Result Withheld	Failure
28	28	28	0	16	12	1st	32.14	By Office W/O 0	Deleted 0
21	21	21	0	11	10	2nd	42.85	At Tabulation W/T 0	With Exemption 7
75	75	75	0	68.75	83.33	3rd	0	Unfair Means W/U 0	
Subjectwise Statistics Of Appeared And Pass %								By Enroll No W/E 0	
								By ATKT No W/A 7	
		1012	8	8			100.00		
		1001	28	26			92.86		
		1011	20	19			95.00		
		1052	8	8			100.00		
		1022	12	12			100.00		
		1024	21	14			66.67		
		1053	7	7			100.00		
		1021	16	14			87.50		
		1025	20	19			95.00		



ML
PRINCIPAL
Art, Science & Commerce
College, Chikhaldara

College Code & Name : - 0 163 - Arts, Science & Commerce College, Chikhaldara

EnRoll No.	Cen	CatClg	Med	Sex	W/H Remarks	Sub1		Sub2		Mark Obt. Out Of	Aggr Total Result	Div.
						G.P.	Grade	G.P.	Grade			
73806						1001	44	08	1012	40	18	
						1053	56	18	1024	42	18	PASS
	163	0	163	M	F	1025	64	18		5	10	7.15

1st sem : 4.04 / 20

2nd sem : 4.04 / 20

3rd sem : 3.98 / 20

4th sem : 3.98 / 20

5th sem : 8.5 / 20

6th sem : 7.15 / 20

RESULT STATISTICS FOR THE COLLEGE

	Total	Fresh	Exm	Boys	Girls	Division	%	Result Withheld	Failure
Appeared	31	31	0	18	13	1st	83.87	By Office W/O	0
Pass	28	28	0	17	11	2nd	6.45	At Tabulation W/T	1
Pass %	90.32	90.32	0	94.44	84.61	3rd	0	Unfair Means W/U	0
Subjectwise Statistics Of Appeared And Pass %								By Enroll No W/E	0
								By ATKT No W/A	15

1053	7	6	85.71
1022	13	13	100.00
1052	5	5	100.00
1012	8	8	100.00
1001	30	30	100.00
1011	22	22	100.00
1021	16	16	100.00
1024	22	21	95.45
1025	27	27	100.00



ML
PRINCIPAL
Art, Science & Commerce
College, Chikhaldara

College Code & Name : - 0 163 - Arts, Science & Commerce College, Chikhaldara

Roll No.	Name of the Candidate	W/H	Sub1	Sub2	Sub3	Sub4	Sub5	Sub6	Sub7	Sub8	Sub9	Sub10	Sub11	Sub12	Mark Obt. Out Of	Aggr Total Result	Div.
EnRoll No.	Cen	CatClg	Med	Sex	Remarks	G.P.	Grade	G.P.	Grade	G.P.	Grade	G.P.	Grade	G.P.	Grade	500	
72341	VISHNU SONU PATIL		1001	76	17	10 9	O A+	1011	77	18	10 10	O O	476				
			1022	77	18	10 10	O O	1024	74	16	10 9	O A+					
	163 0 163 M M		1025	79	19	10 10	O O										
	ORG-INC 5 REM-INC 5																
	1st sem : 6.05 / 20		2nd sem : 6.75 / 20			3rd sem : 4.55 / 20		4th sem : 6.6 / 20			5th sem : 6.75 / 20			6th sem : 9.9 / 20			
72342	YOGESH MAROTI HEKADE		1001	77	18	10 10	O O	1012	80	20	10 10	O O	488				PASS
			1022	79	19	10 10	O O	1024	74	16	10 9	O A+					
	163 0 163 M M		1025	80	20	10 10	O O										9.95
	ORG-INC 5 REM-INC 5																
	1st sem : 6.2 / 20		2nd sem : 6 / 20			3rd sem : 3.85 / 20		4th sem : 7.1 / 20			5th sem : 7.7 / 20			6th sem : 9.95 / 20			

RESULT STATISTICS FOR THE COLLEGE

	Total	Fresh	Exm	Boys	Girls	Division	%	Result Withheld	Failure
Appeared	14	14	0	9	5	1st	100	By Office W/O	0
Pass	14	14	0	9	5	2nd	0	At Tabulation W/T	0
Pass %	100	100	0	100	100	3rd	0	Unfair Means W/U	0
								By Enroll No W/E	0
								By ATKT No W/A	7

Subjectwise Statistics Of Appeared And Pass %

1001	14	14	100.00
1011	12	12	100.00
1021	3	3	100.00
1024	14	14	100.00
1025	10	10	100.00
1012	2	2	100.00
1052	4	4	100.00
1022	11	11	100.00



MY
PRINCIPAL
Art, Science & Commerce
College, Chikhaldara

College Code & Name: 0 163 Arts, Science & Commerce College, Chikhaldara

Date Page No
19-07-2019
576

Roll No	Name of the Candidate	W/H					Sub1	Sub2				III Year I Year II Year	Aggr Total	Div			
EnRoll No	Gen Cat Clg	Med	Sex	Remarks		Sub3	Sub4	Sub5	Sub6	Sub7	Sub8	Sub9	Sub10	Sub11	Sub12	Remarks	Out Of
81810	VISHAL VINIT KASE					ENG	XMF 23	@2	18	HIN	XMF 33	30	193	187	221	FAIL	150
1616315	163 0 163 M M					HIS	XMF 40			POL	30						
						SOC	14										

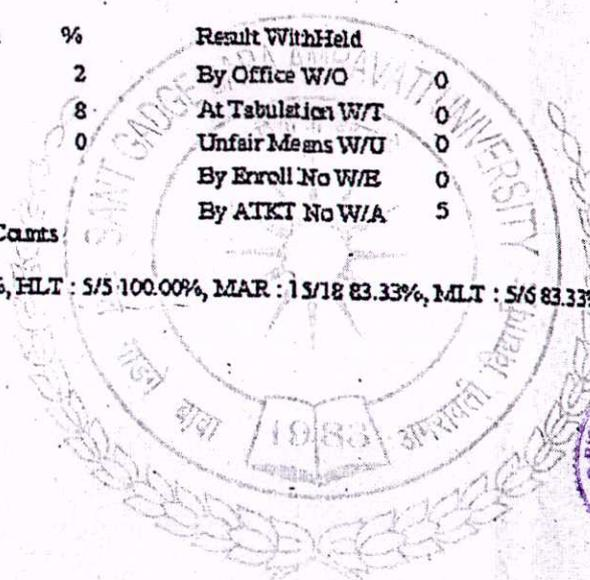
ORG-INC - 5 REM-INC - 3

RESULT STATISTICS FOR THE COLLEGE

	Total	Fresh	Extra	Boys	Girls	Division	%	Result WithHeld	Failure
Appeared	25	25	0	14	11	I	2	By Office W/O	0
Pass	11	11	0	6	5	II	8	At Tabulation W/T	0
Pass-%	44.00	44.00	0.00	42.86	45.45	III	0	Unfair Means W/U	0
								By Enroll No W/E	0
								By ATKT No W/A	5
								With Exemption	14

Subjectwise Statistice Of Appeared And Pass % Counts

ECO : 10/12 83.33%, ENG : 17/25 68.00%, HIN : 5/7 71.43%, HIS : 10/14 71.43%, HLT : 5/5 100.00%, MAR : 15/18 83.33%, MLT : 5/6 83.33%, POL : 9/18 50.00%, SOC : 10/20 50.00%,



Principal
Art, Science & Commerce
College, Chikhaldara

College Code & Name: 0 163 Arts, Science & Commerce College, Chikhaldara

Roll No	Name of the Candidate		W/H									III Year	I Year	II Year	Aggr Total	Remarks				
EnRoll No	Can	Cat	Clg	Med	Ser	Remarks	Sub1	Sub2	Sub3	Sub4	Sub5	Sub6	Sub7	Sub8	Sub9	Sub10	Sub11	Sub12	Result	Div

RESULT STATISTICS FOR THE COLLEGE

	Total	Fresh	Exam	Boys	Girls	Division	%	Result WithHeld	Failure
Appeared	24	24	0	15	9	I	1	By Office W/O	0
Pass	15	15	0	12	4	II	8	At Tabulation W/T	0
Pass- %	65.57	65.57	0.00	80.00	44.44	III	0	Unfair Means W/U	0
								By Enroll No W/E	0
								By AIKT No W/A	7
								Deleted	0
								With Exemption	2

Subjectwise Statistics Of Appeared And Pass % Counts

ECO : 5/5 100.00%, ENG : 16/24 66.67%, HIN : 2/2 100.00%, HIS : 17/18 94.44%, HLT : 4/4 100.00%, MAR : 19/22 86.36%, MLT : 6/6 100.00%, POL : 20/21 95.24%, SOC : 17/18 94.44%



ML
PRINCIPAL
Art, Science & Commerce
College, Chikhaldara

College Code & Name :- 0 163 - Arts, Science & Commerce College, Chikhaldara

Roll No.	Name of the Candidate	W/H	Sub1	Sub2	Sub3	Sub4	Sub5	Sub6	Sub7	Sub8	Sub9	Sub10	Sub11	Sub12	Mark Obt. Out Of	Aggr Total Result	Div.
EnRoll No.	Cen	Cat	Clg	Med	Sex	Remarks	G.P.	Grade	G.P.	Grade	600						
21AC513108	LAKHILAL MOTI	JAMUNKAR	1001	16	04		4	P	1011	22	09	7	B+	322	FAIL		
			3061	25	16		0	F	3062	40	19	6	B				
	163	0	163	M	M					34	34	7	B+				
	ORG-INC 2	REM-INC 2	3063	33	16		4	P	3068								
			3069	34	18		5	C									

Previous Sem Marks - 447 /600 74.5%

RESULT STATISTICS FOR THE COLLEGE

	Total	Fresh	Exm	Boys	Girls	Division	%	Result Withheld	Failure
Appeared	21	21	0	14	7	1st	33.33	By Office W/O	0
Pass	11	11	0	5	6	2nd	19.04	At Tabulation W/T	1
Pass %	52.38	52.38	0	35.71	85.71	3rd	0	Unfair Means W/U	0
Subjectwise Statistics Of Appeared And Pass %								By Enroll No W/E	0
								By ATKT No W/A	4
	1012	3		3			100.00		
	1001	21		14			66.67		
	1011	18		17			94.44		
	3061	21		16			76.19		
	3062	21		19			90.48		
	3063	21		18			85.71		
	3068	20		17			85.00		
	3069	21		20			95.24		



MYL
PRINCIPAL
 Art, Science & Commerce
 College, Chikhaldara

College Code & Name : - 0 163 - Arts ,Science & Commerce College , Chikhaldara

Roll No.	Name of the Candidate	W/H	Sub1	Sub2	Remarks	Sub3	Sub4	Mark Obt.	Aggr Total	Div.
EnRoll No.	Cen	CatClg	Med	Sex		Sub5	Sub6			
			Sub7	Sub8		Sub9	Sub10	600		
			Sub11	Sub12	G.P.	Grade	G.P.	Grade		

RESULT STATISTICS FOR THE COLLEGE

	Total	Fresh	Exm	Boys	Girls	Division	%	Result Withheld	Failure
Appeared	21	21	0	17	4	1st	76.19	By Office W/O 0	Deleted 0
Pass	16	16	0	12	4	2nd	0	At Tabulation W/T 1	With Exemption 4
Pass %	76.19	76.19	0	70.58	100	3rd	0	Unfair Means W/U 0	
Subjectwise Statistics Of Appeared And Pass %								By Enroll No W/E 0	
								By ATKT No W/A 7	
	1001	21		21			100.00		
	1011	17		14			82.35		
	3061	21		20			95.24		
	3062	21		21			100.00		
	3063	21		18			85.71		
	3068	20		20			100.00		
	3069	20		20			100.00		
	1012	4		4			100.00		
	3064	1		0			0.00		
	3065	1		0			0.00		




PRINCIPAL
 Art, Science & Commerce
 College, Chikhaldara

College Code & Name: 0 163 Arts, Science & Commerce College, Chikhaldara

Date 24-07-2019
Page No 411


Roll No	Name of the Candidate	W/H	Sub1	Sub2	Sub3	Sub4	Sub5	Sub6	Sub7	Sub8	Sub9	Sub10	Sub11	Sub12	III Year I Year II Yes	Aggr Total Result	Div	Remarks	Out Of
---------	-----------------------	-----	------	------	------	------	------	------	------	------	------	-------	-------	-------	------------------------	-------------------	-----	---------	--------

RESULT STATISTICS FOR THE COLLEGE

	Total	Fresh	Exam	Boys	Girls	Division	%	Result WithHeld	Failure
Appeared	22	22	0	15	7	I	3	By Office W/O 0	Deleted 0
Pass	9	9	0	6	3	II	2	At Tabulation W/T 0	With Exemption 13
Pass- %	40.91	40.91	0.00	40.00	42.86	III	0	Unfair Means W/U 0	
								By Erroll No W/E 0	
								By ATKT No W/A 4	

Subjectwise Statistics Of Appeared And Pass % Counts

BEM : 17/22 77.27%, BFC : 16/22 72.73%, CMA : 17/22 77.27%, ENG : 11/22 50.00%, BOE : 19/22 86.36%, HIN : 3/4 75.00%, IWW : 19/22 86.36%, MAR : 15/18 83.33%



ML
PRINCIPAL
Art, Science & Commerce
College Chikhaldara

College Code & Name: 0 163 Arts, Science & Commerce College, Chikhaldara

Date Page No 14-05-2018 303

Roll No	Name of the Candidate	W/H	Sub1	Sub2	Sub3	Sub4	Sub5	Sub6	Sub7	Sub8	Sub9	Sub10	Sub11	Sub12	III Year	I Year	II Year	Aggr Total Result	Div	Remarks	Out Of
44191 15163128	RAHUL GAJANAN INGALE		ENG 14	MAR 13	12																
	163 0 163 M M	W/A	CMA 41	BEM 27	25																
			BFC 24	IWW 45	26																
			EOE 37		28															PASS	371
ORG-INC - 8 REM-INC - 8																					
44192 14163154	RAHUL HIMMATRAO SURATANE		ENG XMP 08	MAR XMP 21	13																
	163 0 163 M F		CMA XMF 47	BEM XMF 24	23																
			BFC XMP 07	IWW XMF 35	24																
			EOE XMF 33		27																
44193 15103110	RAMGOPAL RAMCHANDRA SAWALKAR		ENG XMF 13	MAR XMP 19	12																
	163 0 163 M F		CMA XMF 50	BEM XMP 18	27																
			BFC XMP 13	IWW XMF 42	26																
			EOE XMF 29		27																
ORG-INC - 5 REM-INC - 5																					
44194 14163123	SHRIKRUSENA MAHADEV PAITHANKAR		ENG 17	HIN 21	12																
	163 0 163 M M	W/A	CMA 51	BEM 24	25																
			BFC 27	IWW 39	25																
			EOE 30		28																
ORG-INC - 6 REM-INC - 6																					
44195 14410228	SURAJUTTAMRAO THAKARE		ENG XMP 09	MAR XMP 17	13																
	163 0 163 M M		CMA XMP 52	BEM XMP 20	20																
			BFC XMP 18	IWW XMP 29	23																
			EOE XMF 25		25																

RESULT STATISTICS FOR THE COLLEGE

	Total	Fresh	Exm	Boys	Girls	Division	%
Appeared	12	12	0	6	6	I	0
Pass	8	8	0	4	4	II	0
Pass-%	66.67	66.67	0.00	66.67	66.67	III	0

Result Withheld
By Office W/O 0
At Tabulation W/T 0
Unfair Means W/U 0
By Enroll No W/E 0
By ATKT No W/A 8

Failure
Deleted 0
With Exemption 4

Subjectwise Statistics Of Appeared And Pass % Counts

BEM: 10/12 83.33%, BFC: 8/12 66.67%, CMA: 12/12 100.00%, ENG: 9/12 75.00%, EOE: 12/12 100.00%, HIN: 3/3 100.00%, IWW: 12/12 100.00%, MAR: 12/12 100.00%



ML
PRINCIPAL
Art, Science & Commerce
College Chikhaldara

College Code & Name : - 0 163 - Arts ,Science & Commerce College , Chikhaldara

Roll No.	Name of the Candidate	W/H	Sub1	Sub2	Sub3	Sub4	Sub5	Sub6	Sub7	Sub8	Sub9	Sub10	Sub11	Sub12	Mark Obt.	Aggr Total	Div.
EnRoll No.	Cen	CatClg	Med	Sex	Remarks										450	Result	

RESULT STATISTICS FOR THE COLLEGE

	Total	Fresh	Exm	Boys	Girls	Division	%	Result Withheld	Failure
Appeared	65	65	0	36	29	1st	67.69	By Office W/O 0	Deleted 0
Pass	54	54	0	30	24	2nd	15.38	At Tabulation W/T 0	With Exemption 7
Pass %	83.07	83.07	0	83.33	82.75	3rd	0	Unfair Means W/U 0	
Subjectwise Statistics Of Appeared And Pass %								By Enroll No W/E 0	
								By ATKT No W/A 7	

EVS	24	21	87.50
FSC	9	6	66.67
MTH	24	24	100.00
PHY	24	21	87.50
CPS	21	21	100.00
CHE	37	29	78.38
BOT	20	16	80.00
APC	5	4	80.00
GOG	11	11	100.00
PCH	12	12	100.00
INC	8	8	100.00



ML
PRINCIPAL
Art, Science & Commerce
College, Chikhaldara

College Code & Name : - 0 163 - Arts ,Science & Commerce College , Chikhaldara

Roll No.	Name of the Candidate	W/H	Sub1	Sub2	Sub3	Sub4	Sub5	Sub6	Sub7	Sub8	Sub9	Sub10	Sub11	Sub12	Mark Obt.	Aggr Total	Div.	
EnRoll No.	Cen	CatClg	Med	Sex	Remarks											450	Result	
															2103 / 2700			
First Sem - 227 / 450			Second Sem - 282 / 450			Third Sem - 416 / 450			Forth Sem - 325 / 450			Fifth Sem - 434 / 450			First Division			
74086	YASHWANT NAGORAO CHAVHAN PARVATI			GOG	70	17	50		CHE	70	20	45			398	PASS		
	163	0 163	E	M											2068 / 2700			
First Sem - 268 / 450			Second Sem - 313 / 450			Third Sem - 294 / 450			Forth Sem - 355 / 450			Fifth Sem - 440 / 450			First Division			

RESULT STATISTICS FOR THE COLLEGE

Appeared	Total	Fresh	Exm	Boys	Girls	Division	%	Result Withheld	Failure
82	82	82	0	52	30	1st	95.12	By Office W/O	0
80	80	80	0	50	30	2nd	2.43	At Tabulation W/T	0
97.56	97.56	97.56	0	96.15	100	3rd	0	Unfair Means W/U	0
Subjectwise Statistics Of Appeared And Pass %								By Enroll No W/E	0
								By ATKT No W/A	9
								Deleted	0
								With Exemption	2

MTH	19	19	100.00
PHY	17	17	100.00
CPS	27	27	100.00
GOG	32	32	100.00
PCH	32	32	100.00
CHE	51	51	100.00
BOT	19	17	89.47
EVS	23	22	95.65
INC	12	12	100.00
APC	5	5	100.00
FSC	9	9	100.00



ML
PRINCIPAL
Art, Science & Commerce
College, Chikhaldara

College Code & Name: 0 163 Arts, Science & Commerce College, Chikhaldara


Roll No	Name of the Candidate	W/H													Mark Obt.	Aggr Total Result	Div			
EnRoll No	Can	Cat	Clg	Med	Sex	Remarks	Sub1	Sub3	Sub5	Sub7	Sub9	Sub11	Sub2	Sub4	Sub6	Sub8	Sub10	Sub12	Remarks	Out Of

RESULT STATISTICS FOR THE COLLEGE

	Total	Fresh	Exam	Boys	Girls	Division	%	Result WithHeld	Failure
Appeared	81	81	0	50	31	I	11	By Office W/O	0
Pass	32	32	0	16	16	II	1	At Tabulation W/T	0
Pass-%	39.51	39.51	0.00	32.00	51.61	III	0	Unfair Means W/U	0
								By Enroll No W/E	0
								By AIKT No W/A	20
								Deleted	0
								With Exemption	49

Subjectwise Statistice Of Appeared And Pass % Counts

APC Apiculture: 2/2 100.00%, BOT Botany: 6/11 54.55%, CHE Chemistry: 18/50 36.00%, CPS Computer Science: 15/27 55.56%, EVS Environmental Sci: 18/19 94.74%, FSC Food Science: 9/10 90.00%, GOG Geology: 14/32 43.75%, INC Industrial Chemis: 14/19 73.68%, MTH Mathematics: 13/19 68.42%, PCH Petrochemical Sci: 12/32 37.50%, PHY Physics: 12/22 54.55%



MYL
PRINCIPAL
Art, Science & Commerce
College, Chikhaldara

67/67
20/20

College Code & Name: 0 163 Arts, Science & Commerce College, Chikhaldara

Roll No	Name of the Candidate	W/H	Mark Obt.										Aggr Total Result	Div			
EnRoll No	Can Cat Clg	Mod Sex	Remarks	Sub1	Sub2	Sub3	Sub4	Sub5	Sub6	Sub7	Sub8	Sub9	Sub10	Sub11	Sub12	Remarks	Out Of
83849 151G3160	VIVEK MAHESHWAR DHANDE			CHE	GOG	29	40	17	20	45	43	15	44			283	PASS
	163 0 163 E M		W/A	PCH													
				Div Marks (1):- 0/900 (2):- 0/900 (3):- 0/450 (4):- 283/450										Total - 283/2700			
83850 151G3243	VIVEK SHRIKRUSHNA DEHADSE			CPS	MTH	48	49	20	15	40	21	20	46			347	PASS
	163 0 163 E M			PHY													II
ORG-INC-5 RES&INC-5				Div Marks (1):- 462*/900 (2):- 506/900 (3):- 298/450 (4):- 347/450										Total - 1613/2700			
90734	AKASH SUDHAKAR WANKHADE			CHE	GOG	32	25	20	20	49	46	20	44			287	PASS
	163 0 163 E M		W/A	PCH													
				Div Marks (1):- 0/900 (2):- 0/900 (3):- 0/450 (4):- 287/450										Total - 287/2700			

RESULT STATISTICS FOR THE COLLEGE

	Total	Fresh	Exm	Boys	Girls	Division	%	Result WithHeld	Failure
Appeared	80	80	0	51	29	I	3	By Office W/O	0
Pass	64	64	0	40	24	II	1	At Tabulation W/T	0
Pass-%	80.00	80.00	0.00	78.43	82.76	III	0	Unfair Means W/U	0
								By Enroll No W/E	0
								By ATKT No W/A	00
								Deleted	0
								With Exemption	15

Subjectwise Statistic Of Appeared And Pass % Counts

APC Apiculture: 2/2 100.00%, BOT Botany: 24/25 96.00%, CHE Chemistry: 36/44 81.82%, CPS Computer Science: 31/34 91.18%, EVS Environmental Sci: 18/22 81.82%, FSC Food Science: 0/1 0.00%, GOG Geology: 23/30 76.67%, INC Industrial Chemist: 9/9 100.00%, MTH Mathematics: 23/23 100.00%, PCH Petrochemical Sci: 26/30 86.67%, PHY Physics: 16/20 80.00%



MYL
PRINCIPAL
Art, Science & Commerce
College, Chikhaldara

CHE: Chemistry ZOO: Zoology .STS: Statistics .SDT: Seed Technology PCH: Petrochemical Sci. MCB: Microbiology INC: Industrial Chemistry.
INT: Instrumentation .ICV: Industrial Chemistry. IFF: Industrial Fish & FLMB: Industrial Microbiol. CPS: Computer Science .ETC: Electronics (Instru. EVS: Environmental Science
FIS: Fisheries .FSC: Food Science .GOG: Geology .BCA: Biochemistry .BPM: Bioinformatics .BOT: Botany .BSP: Biological Tech. & S.
BTC: BioTechnology .CPA: Computer Application. CPM: Computer Maintenance. IIT: Information Technology. MTH: Mathematics .PHY: Physics .GOP: Geography

College Code & Name: 0163 Arts, Science & Commerce College, Chikhaldara

Roll No	Name of the Candidate	W/H	Sub1	Sub2	Sub3	Sub4	Sub5	Sub6	Sub7	Sub8	Sub9	Sub10	Sub11	Sub12	Mark Obt.	Result
EnRoll No	Gen	Cat	Gr	Med	Sex	Remarks										Grp_Tot
																Remarks
																Cr_GIS
																Sign/Credit/Gr
																Div
25016 17163157	SENITAL RAMESH NAGLE		2995	31	20	CD 5	2996	52	20	BB 8					20	PASS
	163 0163 E F		2997	58	20	BB 8	2998	31	20	CD 5					20	
			3007		91		AA 10 3008		90							433
																7.31 25 BB
																I-EXMPL
																8.75 AB
																Div Marks (1):- 9.62 / 25G-0 (2):- 10.00 / 25G-0 (3):- 8.08 / 25G-0 (4):- 7.31 / 25G-0 (5):- 104 / 104 / 104
25017 15118391	SRIKANT DHARMRAJ SAGANE		2995	43	16	CC 6	2996	46	15	BC 7					15	PASS
	163 0163 E M		2997	66	16	AB 9	2998	35	16	CD 5					16	
			3007		75		BB 8 3008		55							385
																6.81 25 BC
																I-EXMPL
																8.38 AB
																Div Marks (1):- 9.00 / 25G-0 (2):- 10.00 / 25G-0 (3):- 7.65 / 25G-0 (4):- 6.81 / 25G-0 (5):- 104 / 104 / 104
25018 12163121	SUNIL CSHOTELAL JAMBHAR		2995	33	18	CD 5	2996	42	18	BC 7					18	PASS
	163 0163 E M		2997	55	18	BB 8	2998	24	18	DD 4					18	
			3007		80		AB 9 3008		70							376
																6.53 25 BC
																I-EXMPL
																8.38 AB
																Div Marks (1):- 8.92 / 25G-0 (2):- 10.00 / 25G-0 (3):- 8.00 / 25G-0 (4):- 6.58 / 25G-0 (5):- 104 / 104 / 104
26019 16210126	YOGESH MANOJ JAMBHALE		2995	38	20	CC 6	2996	41	20	BC 7					20	PASS
	163 0163 E M		2997	54	20	BB 8	2998	34	20	CD 5					20	
			3007		93		AA 10 3008		50							430
																7.31 25 BB
																I-D
																7.92 BB
																Div Marks (1):- 8.38 / 25G-0 (2):- 9.00 / 25G-0 (3):- 7.00 / 25G-0 (4):- 7.31 / 25G-0 (5):- 104 / 104 / 104

RESULT STATISTICS FOR THE COLLEGE

Category	Total	Pres	Exm	Boys	Girls	Division	%	Result WithHeld	Failure
Appeared	16	16	0	7	9	I	0	By Office W/O	0
Pass	16	16	0	7	9	II	0	At Tabulation W/T	0
Pass-%	100.00	100.00	0.00	100.00	100.00	III	0	Unfair Means W/U	0
								By Enroll No W/E	0
								By ATKT No W/A	0

Subjectwise Statistics Of Appeared And Pass % Counts

2995: 16/16 100.00%, 2996: 16/16 100.00%, 2997: 16/16 100.00%, 2998: 16/16 100.00%, 3007: 16/16 100.00%, 3008: 16/16 100.00%



Dr. R. S. Jaipurkar
Principal
Arts Science & Commerce College,
Chikhaldara, Dist - Amravati

2995: Environmental Toxicology, 2996: Industrial Hygiene & 2997: Nature, Conservation, 2998: Environmental Policies, 3007: Lab-VII
2998: Animal Physiology-IV, 2214: Genetic Engineering.

3008: Project 2213: Plant Biotechnology.

SANT GADGE BABA
AMRAVATI UNIVERSITY
AMRAVATI- 444 602 (M.S)

Ph.No.2662206, 2662207, 2662208, 2662249, 2662358, 2551633. FAX NO.0721-2660949,
2662135, 2553905
website : www.sgbau.ac.in

GRAM : AMUNI

No. SGBAU/ 4/456/2023

Date: 26.9.2023

To,
The Principal,
Arts , Science & Commerce College,
Chikhaldara, Distt- Amravati

**Subject :- Authentication of the results of B.A., B.Com., B.Sc. & M.Sc
(Environmental Sci.) for NAAC purpose.**

Reference :- Your letter No. dated-15.3.2023

Sir,

With reference to your letter, it is to inform you that, the supplied information. of your college of B.A., B.Com. B.Sc. & M.Sc.(Environmental Sci.) of final year from the session 2017-18 to 2021-22 is verified and found correct.

The said information is supplied followingly only for N.A.A.C. purpose.

Year	Programme Code	Programme Name	No. of students appeared in final year. Exam	No. of students passed in final year. Exam	Passing %
2017-18	B.A.	B.A. (Final)	24	16	65.67
	B.Com.	B.Com (final)	12	08	66.67
	B.Sc.	B.Sc. (final)	80	64	80.00
2018-19	B.A.	B.A. (Final)	25	11	44.00
	B.Com.	B.Com (final)	22	09	40.91
	B.Sc.	B.Sc. (final)	81	32	39.51
2019-20	B.A.	B.A. (Final)	14	14	100.00
	B.Com.	B.Com (final)	04	04	100.00
	B.Sc.	B.Sc. (final)	65	64	98.46
2020-21	B.A.	B.A. (Final)	31	28	90.32
	B.Com.	B.Com (final)	21	16	76.19
	B.Sc.	B.Sc. (final)	82	80	97.56
2021-22	B.A.	B.A. (Final)	28	21	75.00
	B.Com.	B.Com (final)	21	11	58.38
	B.Sc.	B.Sc. (final)	65	54	83.07
	M.Sc.	M.Sc (Environmental Science)	16	16	100.00


DIRECTOR
Ho. Board of Examinations & Evaluation
Sant Gadge Baba Amravati University
Amravati.